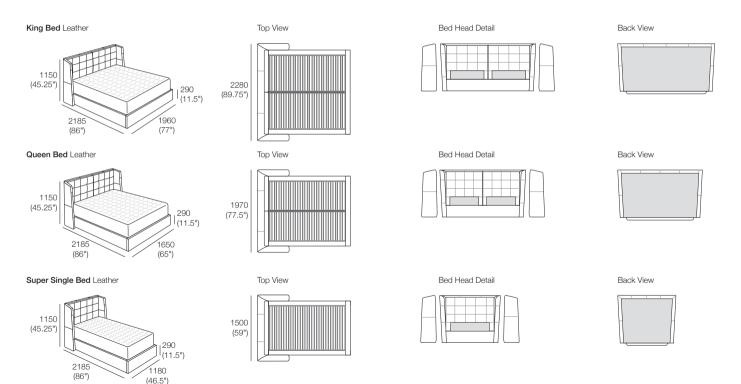


Effective July 2019. Tricot is used in some upholstery options. Mattress not included – price extra. As King Living has a policy of continuous improvement, changes to products and specifications may be made without prior notice. Images and drawings are representative of design only. Accessories not included.



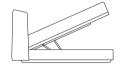
Effective July 2019. Tricot is used in some upholstery options. Mattress not included – price extra. As King Living has a policy of continuous improvement, changes to products and specifications may be made without prior notice. Images and drawings are representative of design only. Accessories not included.

Design Features



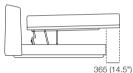
Storage

Bed base encloses a generous storage compartment.



Storage Access

Engineered Steel Frame opens easily to access storage.



Bed-making

Engineered Steel Frame lifts further into the bed-making position and extends past the bed base by 365 (14.5").

Mattress Weight Limits:

If you're using an existing mattress, or one from another manufacturer/supplier, with your King Living Storage Bed, please adhere to the following mattress weight capacities:

Weight / Recommended Gas Strut (N)		Sleep+ Mattress / Recommended Gas Strut (N)									
Mattress Weight	Gas Strut (N)	Mattress Size	3000	6000	8000	9008	Mattress Size	3000	6000	8000	9008
30-39kg (66-85lb)	(N) 800	AU / US / NZ					US				
40-49kg (88-108lb)	(N) 1000	AU King / NZ SuperKing	(N) 1000	(N) 1200	(N) 1400	(N) 1800	US King	(N) 1000	(N) 1400	(N) 1400	(N) 1800
50-59kg (110-130lb)	(N) 1200	NZ King	N/A	(N) 1200	(N) 1200	(N) 1800	SG				
60-69kg (132-152lb)	(N) 1400	AU / US / NZ Queen	(N) 800	(N) 1000	(N) 1200	(N) 1600	SG King	(N) 1000	(N) 1200	(N) 1200	(N) 1600
70-79kg (154-174lb)	(N) 1600	AU / US / NZ Double	(N) 800	(N) 800	N/A	N/A	SG Queen	(N) 800	(N) 1000	(N) 1200	(N) 1400
80-89kg (176-196lb)	(N) 1800	AU / US / NZ KingSingle	(N) 800	(N) 800	N/A	N/A	SG SuperSingle	(N) 800	(N) 800	(N) 800	(N) 1000